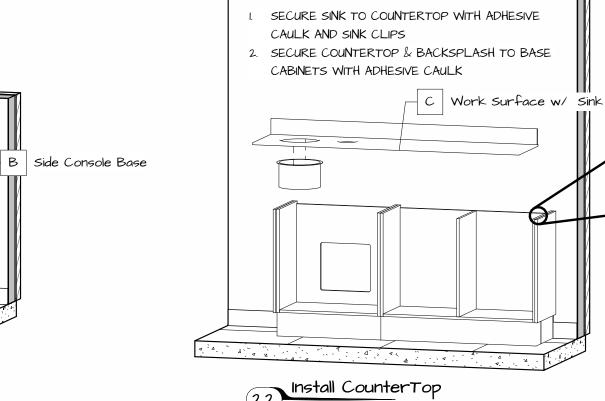


Plumbing Utilities				
Mark	Description	Qty		
Н	Hot Water Supply	ı		
С	Cold Water Supply	I		
D	Sanitary DWV	I		

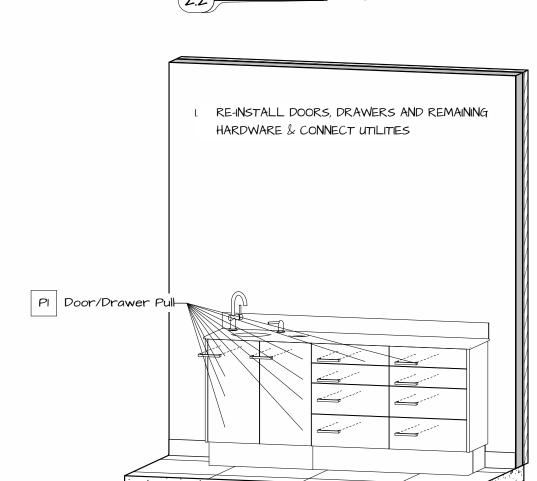


2.1 Install Base Cabinets

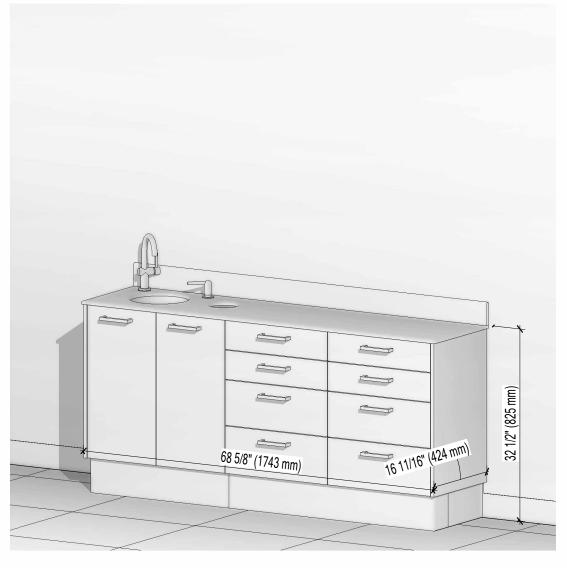
REMOVE ALL DRAWERS & HARDWARE PACKS
USE ANCHOR BOLTS TO INSTALL BASE CABINETS



Packing List							
Mark	Description	Qty					
	Anchor Bolts	8					
	Sink	ı					
	Strainer	I					
	Tube of Caulk	I					
В	Side Console Base	I					
С	Work Surface w/ Sink	I					
F	Faucet	1					
PI	Door/Drawer Pull	10					
5	Soap Dispenser	ı					



2.4 Install Hardware



Final Installation View



Adhesive Assembly

	Installat	ion Drawing	Prepared	Prepared for: Nova Solutions Inc.	
	LINE				
	Project	REAR TREATME	I-1		
	Item #	ALSTC 03K-000-U	• •		
om	Drawn by:	Justin Martin	09/18/24	Rev: I	
				([